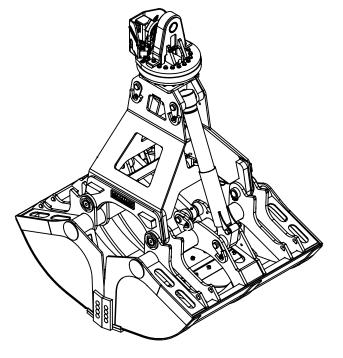


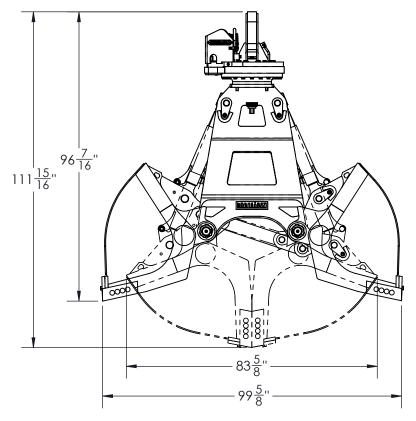


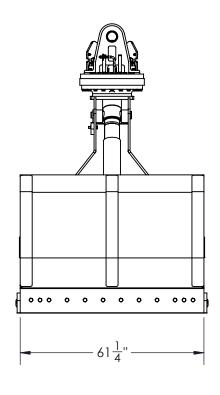
MODEL: BCS2-250MDO 2.5 YD CLAMSHELL, BN22137



21/2 YARD CLAMSHELL		
Rotation	Continuous	
Capacity	2.50 yd ³	1.91 m³
Cylinder Bore	4"	101.6mm
Bolt on Edge	Serrated or Regular	
Cylinder Max. Pressure	5000 psi	345 bar
Weight	5900 lb	2676 kg

200 SERIES DANGLING ROTATOR			
Rotation	Unl	Unlimited	
Lifting capacity	112000 lb	50802 kN	
Max pressure	1450 psi	10.0 MPa	
Torque at max. pressure	21900 lb-in	29692.5 Nm	
Rotator flow	10 gpm	38 L/min	
Rotation speed	15	15 rpm	
Weight	850 lb	386 kg	





BATEMAN MANUFACTURING 5 WINSTAR ROAD RR#1 SHANTY BAY, ONTATIO, LOL 2LO, CANADA WWW.BATEMANMANUFACTURING.COM MAIL@BATEMANMANUFACTURING.COM PHONE: 705 784-5020 FAX: 705 487-5290

